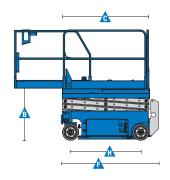
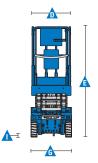


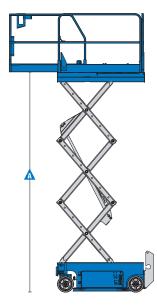
Self-Propelled Scissor Lifts

GS[™]-1530 & GS-1930

Specifications







Models	GS-1530		GS-1930	
Measurements	US	Metric	US	Metric
Working height maximum*	21 ft	6.57 m	25 ft	7.79 m
A Platform height maximum	15 ft	4.57 m	19 ft	5.79 m
Platform height stowed	3 ft 2.in	.97 m	3 ft 4 in	1.00 m
🛕 Platform length - outside	5 ft 4 in	1.63 m	5 ft 4 in	1.63 m
extended	8 ft 4 in	2.54 m	8 ft 4 in	2.54 m
Slide-out platform extension deck	3 ft	0.91 m	3 ft	0.91 m
🛕 Platform width - outside	2 ft 5 in	0.74 m	2 ft 5 in	0.74 m
Guardrail height: fixed rails	3 ft 3 in	0.99 m	3 ft 3 in	0.99 m
folding rails	3 ft 7 in	1.10 m	3 ft 7 in	1.10 m
Toeboard height	6 in	0.15 m	6 in	0.15 m
A Height-stowed: fixed rails	6 ft 5 in	1.96 m	6 ft 7 in	2.00 m
folding rails	6 ft 8 in	2.03 m	6 ft 11 in	2.11 m
rails folded	5 ft 8 in	1.73 m	5 ft 9 in	1.75 m
🛕 Length-stowed	6 ft	1.83 m	6 ft	1.83 m
Length-stowed extended	8 ft 11 in	2.74 m	8 ft 11 in	2.74 m
🛕 Width	2 ft 6 in	0.76 m	2 ft 6 in	0.76 m
🛕 Wheelbase	4 ft 4 in	1.32 m	4 ft 4 in	1.32 m
▲ Ground clearance-center	2.4 in	6 cm	2.4 in	6 cm
- with pothole guards deployed	0.75 in	2 cm	0.75 in	2 cm

Productivity

Maximum platform occupancy**	2		2		
Lift capacity	600 lbs	272 kg	500 lbs	227 kg	
Lift capacity - extension deck	250 lbs	113 kg	250 lbs	113 kg	
Drive height	full height	full height		full height	
Drive speed - stowed	2.5 mph	4.0 km/h	2.5 mph	4.0 km/h	
Drive speed - raised	0.5 mph	0.8 km/h	0.5 mph	0.8 km/h	
Gradeability - stowed***	30%		25%		
Turning radius - inside	zero		zero		
Turning radius - outside	5 ft 1 in	1.55 m	5 ft 1 in	1.55 m	
Raise / lower speed	16 / 22 sec	16 / 22 sec	16 / 22 sec	16 / 22 sec	
Controls	proportional	proportional		proportional	
Drive	dual front whe	dual front wheel		dual front wheel	
Multiple disc brakes	dual rear whee	dual rear wheel		dual rear wheel	
Tires - solid non-marking	12 x 4.5 in	30.5 x 11.5 cm	12 x 4.5 in	30.5 x 11.5 cm	

Power

Power source	24 V DC (four	24 V DC (four 6 V 225 Ah batteries)				
Hydraulic system capacity	3.8 gal	14.2 L	3.8 gal	14.2 L		
Weight****						
ANSI, CSA	2,575 lbs	1,168 kg	2,702 lbs	1,226 kg		
Standards Compliance	ANSI A92.6, CSA B354.2, CE Compliance, AS 1418.10					

* The metric equivalent of working height adds 2 m to platform height. U.S. adds 6 ft to platform height. ** Gradeability applies to driving on slopes, see operator's manual for details regarding slope ratings. *** Weight will vary depending on options and/or country standards.



Self-Propelled Scissor Lifts

· Folding rails with half-height swing gate

• Platform swing gate, half-height

• Dual flashing LED beacons

• Biodegradable hydraulic fluid

Power inverter (120 V/60 Hz)*

AGM maintenance-free batteries

GS[™]-1530 & GS-1930

Options & Accessories Productivity Options

• Air line to platform

Automotive horn*

Power Options

• EE rating

Features

Standard Features

Measurements

GS-1530

- 21 ft (6.57 m) working height
- Up to 600 lbs (272 kg) lift capacity

GS-1930

- 25 ft (7.79 m) working height
- Up to 500 lbs (227 kg) lift capacity

Productivity

- 64 x 29 in (1.63 x .74 m) steel platform
- Fixed rail with chain entry gate
- 36 in (.91 m) extension deck
- Drive at full height
- Dual front wheel drive
- SmartLink[™] proportional lift and drive
- Universal 20 amp smart charger
- Rear recessed charger receptacle
- Up to 30% gradeability
- Platform control with battery charge indicator and diagnostic display
- On-board diagnostic system
- AC power to platform
- Lanyard attachment points
- Manual platform lowering valve
- Emergency stop at both platform and ground controls
- · Rear wheel multiple disc brakes
- Front wheel hydraulic dynamic braking
- Manual hydraulic brake release
- Swing-out component trays
- Solid non-marking tires
- Pothole guards
- Tilt level sensor with audible alarm
- Descent alarm
- Electronic horn
- Hour meter
- Motion alarm

Power

24 V DC (four 6 V 225 Ah batteries)

Genie United States

6464 185th Ave. NE Redmond, WA 98052 Telephone +1 (425) 881-1800 Toll Free in USA/Canada +1 (800)-536-1800 Fax +1 (425) 883-3475

Distributed By:







* Not available with EE rating

